

Trust specifics	
Deposit information	
Public offering price per unit ¹	\$10.00
Minimum investment (\$250 for IRAs) ²	\$1,000.00
Deposit date	02/08/24
Termination date	02/12/26
Distribution dates 25t September, Decem	h day of June, ber and March
Record dates 10t	h day of June,
September, Decem	ber and March
Term of trust	24 months
Symbol	IFIBDB
Historical 12 month distributions ⁺	\$0.1520
FITT241 Sales charge and CUSIPs	
Brokerage	
Sales charge ³	
Deferred sales charge	2.25%
Creation and development fee	0.50%
Total sales charge	2.75%
Last deferred sales charge payment date	11/10/24
CUSIPs	
Cash	46150L-34-4
Reinvest	46150L-35-1
Historical 12 month distribution rate ⁺	1.51%
Fee-based	
Sales charge ³	
Fee-based sales charge	0.50%
CUSIPs	
Fee-based cash	46150L-36-9
Fee-based reinvest	46150L-37-7
Historical 12 month distribution	
rate† (fee-based)	1.55%

Investors in fee-based accounts will not be assessed the deferred sales charge for eligible fee-based purchases and must purchase units with a Fee-based CUSIP.

The historical 12 month distributions per unit and each historical 12 month distribution rate of the securities included in the trust are for illustrative purposes only and are not indicative of the trust's actual distributions or distribution rate. The historical 12 month distributions per unit amount is based upon the weighted average of the actual distributions paid by the securities included in the trust over the 12 months preceding the trust's deposit date, and is reduced to account for the effects of fees and expenses which will be incurred when investing in a trust. Each historical 12 month distribution rate is calculated by dividing the historical 12 month distributions amount by the trust's initial \$10 public offering price per unit. There is no guarantee the issuers of the securities included in the trust will declare dividends or distributions in the future. The distributions paid by the trust, as well as the corresponding rates, may be higher or lower than the figures shown due to certain factors that may include, but are not limited to, a change in the dividends or distributions paid by issuers, actual expenses incurred, currency fluctuations, the sale of trust securities to pay any deferred sales charges, trust fees and expenses, variations in the trust's per unit price, or with the call, maturity or the sale of securities in the trust. Distributions made by certain securities in the trust may include non-ordinary income.

Invesco Unit Trusts

Financial Institutions Portfolio 2024-1 A sector unit trust

Objective

The Portfolio seeks capital appreciation. The Portfolio seeks to achieve its objective by investing in a portfolio of stocks issued by companies diversified within the financial services industry. The Portfolio also seeks current dividend income as a secondary objective.

Portfolio composition (As of the business day before deposit date)

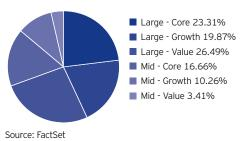
· · · · · · · · · · · · · · · · · · ·	
Asset Management & Custody Banks	
Ameriprise Financial, Inc.	AMP
Ares Management Corporation	ARES
BlackRock, Inc.	BLK
Diversified Banks	
Bank of America Corporation	BAC
Bank of Montreal	BMO
BNP Paribas S.A ADR	BNPQY
HDFC Bank, Ltd ADR	HDB
JPMorgan Chase & Company	JPM
Royal Bank of Canada	RY
Toronto-Dominion Bank	TD
Diversified Capital Markets	
UBS Group AG	UBS
Financial Exchanges & Data	
Cboe Global Markets, Inc.	CBOE
Intercontinental Exchange, Inc.	ICE
S&P Global, Inc.	SPGI
Insurance Brokers	
Arthur J. Gallagher & Company	AJG

Investment Banking & Brokerage	
Goldman Sachs Group, Inc.	GS
Interactive Brokers Group, Inc CL A	IBKR
LPL Financial Holdings, Inc.	LPLA
Morgan Stanley	MS
Life & Health Insurance	
MetLife, Inc.	MET
Multi-Sector Holdings	
Berkshire Hathaway, Inc CL B	BRK/B
Property & Casualty Insurance	
Chubb, Ltd.	CB
Progressive Corporation	PGR
W. R. Berkley Corporation	WRB
Regional Banks	
East West Bancorp, Inc.	EWBC
M&T Bank Corporation	MTB
Transaction & Payment Processing Ser	vices
Fiserv, Inc.	FI
Global Payments, Inc.	GPN
Mastercard, Inc CL A	MA
Visa, Inc CL A	V

The trust portfolio is provided for informational purposes only and should not be deemed as a recommendation to buy or sell the individual securities shown above.

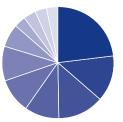
Style breakdown

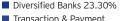
(As of the business day before deposit date)



Portfolio diversification

(As of the business day before deposit date)





- Investment Banking &
- Brokerage 13.30% Financial Exchanges & Data 10.04%
- Asset Management & Custody Banks 10.02%
- Property & Casualty Insurance 9.86%
- Regional Banks 6.75%
- Insurance Brokers 3.37%
- Multi-Sector Holdings 3.37%
- Diversified Capital Markets 3.33%
- Life & Health Insurance 3.33%

See page 2 for the footnotes on trust specifics.

Compelling opportunities in the financial arena

Financial institutions are a vast and growing sector of the market-one of the largest sectors in the S&P 500 Index today. More than likely you're already a customer of one or more of these institutions, be it your bank, mortgage lender or insurance company. So why not become an investor as well?

Why consider investing in the Financial Institutions Portfolio?

Potential dividend income

In addition to the potential for capital appreciation, the Portfolio also seeks to provide an attractive stream of current dividend income as a secondary objective.

Portfolio diversification

The Portfolio is diversified across a variety of market sectors, including insurance companies, banks, thrifts, savings and loans, consumer and industrial finance companies, securities brokerage companies, investment managers and leasing companies.

Names you know

The Portfolio invests in some of the world's largest and most well-known financial institutions.

Professional selection

When selecting companies for inclusion in the Portfolio, Invesco considered elements such as geographic location of the institutions, credit trends, interest rates, individual investor activity and the level of premiums in the insurance industry. Depending upon the type of financial institution, both value and growth metrics may be considered.

About risk

There is no assurance the trust will achieve its investment objective. An investment in this unit investment trust is subject to market risk, which is the possibility that the market values of securities owned by the trust will decline and that the value of trust units may therefore be less than what you paid for them. This trust is unmanaged and its portfolio is not intended to change during the trust's life except in limited circumstances. Accordingly, you can lose money investing in this trust. The trust should be considered as part of a long-term investment strategy and you should consider your ability to pursue it by investing in successive trusts, if available. You will realize tax consequences associated with investing from one series to the next.

A portfolio concentrated in a single market sector presents more risk than a portfolio broadly diversified over several market sectors. The Portfolio is concentrated in securities issued by companies in the financials industry. Companies in the financials industry face risks such as the potential adverse effects of economic recession, volatile interest rates, and state and federal regulations. Negative developments in the financials industry will affect the value of your investment more than would be the case in a more diversified investment.

The financial condition of an issuer may worsen or its credit ratings may drop, resulting in a reduction in the value of your Units. This may occur at any point in time, including during the initial offering period.

You could experience dilution of your investment if the size of the Portfolio is increased as Units are sold. There is no assurance that your investment will maintain its proportionate share in the Portfolio's profits and losses.

Common stocks do not assure dividend payments. Dividends are paid only when declared by an issuer's board of directors and the amount of any dividend may vary over time. There can be no guarantee or assurance that companies will declare dividends in the future or that if declared, they will remain at current levels or increase over time.

Investing in companies operating in foreign countries involves certain risks not typically associated with investing solely in the United States. This may magnify volatility due to changes in foreign exchange rates, the political and economic uncertainties in foreign countries, and the potential lack of liquidity, government supervision and regulation.

The Standard & Poor's 500 Index is an unmanaged index generally representative of the U.S. stock market. It is not possible to invest directly in an index.

1 Including sales charges. As of deposit date.

2 Represents the value of 100 units on the deposit date. The value of the minimum investment amount of 100 units may be greater or less than \$1,000.00 following the deposit date.

3 Assuming a public offering price of \$10 per unit. There is no initial sales charge if the public offering price per unit is \$10 or less. If the public offering price per unit exceeds \$10, an initial sales charge is paid at the time of purchase. The per unit amount of the initial sales charge is 2.75% of the dollar amount that the public offering price per unit exceeds \$10.

Before investing, investors should carefully read the prospectus and consider the investment objectives, risks, charges and expenses. For this and more complete information about the trust, investors should ask their financial professional(s) for a prospectus or download one at invesco.com/uit.

This does not constitute a recommendation of any investment strategy or product for a particular investor. Investors should consult a financial professional before making any investment decisions.

Invesco unit investment trusts are distributed by the Sponsor, Invesco Capital Markets, Inc. and broker dealers including Invesco Distributors, Inc. Both firms are indirect, wholly owned subsidiaries of Invesco Ltd.

Financial Institutions Portfolio 2024-1

invesco.com/uit